CHILLI SURFBOARDS

2018 CATALOGUE

RAREST BIRD



SHAPED AND DESIGNED BY JAMES CHEAL.

Chilli had never before produced a surfboard model with a pro team rider until Mitch Coleborn came along. Mitch is the perfect mix between power and pop, rail game and airs: The perfect all-rounder. So, who better to develop the perfect all-round board with? Enter The Spawn, a board crafted over months of refinement. Mitch has given a serious qualification push this year riding the Spawn, and even rode it to victory in a Brazilian six-star.

The Spawn features a continuous rail line rocker, pulled in squash tail, single concave and a medium rail that allows the board to hold in when put on rail. Mitch weighs 75 kilos and rides his 5'10" in 80 percent of conditions. We suggest riding it an inch shorter than your normal shortboard or your desired volume.

VIDEO: vimeo.com/77382661







5 X FCS 2

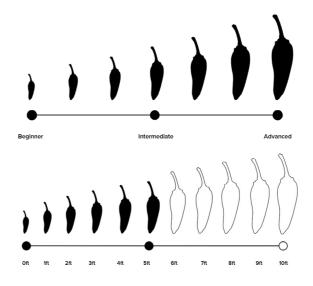
THUMB TAIL

MED / HIGH RAIL

DETAILS

FIN SET-UP TAIL TYPE RAIL TYPE CONCAVE NOSE ROCKER TAIL ROCKER GLASSING TAIL CARBON ARTWORK ABILITY WAVE TYPE WAVE HEIGHT

Five fin
Round tail
Med rail
Single concave (slight double to flat @ rea
Low entry
Flat exit
4oz + 4oz deck - 4oz bottom w/ innegra
Progressive white
N/A
Beginner - Advanced
All waves
Oft - 5ft



	SIZE	WIDTH	THICKNESS
	5'4	19 1/2	2 3/16
	5'5	19 5/8	2 1/4
	5'6	19 3/4	2 5/16
	5'7	19 7/8	2 3/8
N	5'8	20	2 3/8
sic	5'9	20 1/8	2 7/16
Z Ш	5'10	20 1/4	2 1/2
DIMENSIONS	5'11	20 3/8	2 1/2
	6'0	20 1/2	2 1/2
ODEL	6'1	20 5/8	2 9/16
0 2	6'2	20 3/4	2 9/16
	6'3	20 7/8	2 5/8
	6'4	21	2 5/8
	6'6	21 1/4	2 3/4
	6'8	22	2 3/4
	6'10	22 1/4	2 7/8
	7'0	22 1/2	3

CHILLISURFBOARDS

@CHILLI_SURFBOARDS

Ű

CHILLI SB

00



ar fin)



VOLUME

TAIL

24.5	ROUND TAIL	FCS II / FUTURES
25.9	ROUND TAIL	FCS II / FUTURES
27.2	ROUND TAIL	FCS II / FUTURES
28.5	ROUND TAIL	FCS II / FUTURES
29.1	ROUND TAIL	FCS II / FUTURES
31	ROUND TAIL	FCS II / FUTURES
32	ROUND TAIL	FCS II / FUTURES
33.3	ROUND TAIL	FCS II / FUTURES
34	ROUND TAIL	FCS II / FUTURES
35.5	ROUND TAIL	FCS II / FUTURES
36.3	ROUND TAIL	FCS II / FUTURES
37.8	ROUND TAIL	FCS II / FUTURES
38.6	ROUND TAIL	FCS II / FUTURES
41.8	ROUND TAIL	FCS II / FUTURES
44	ROUND TAIL	FCS II / FUTURES
47.8	ROUND TAIL	FCS II / FUTURES
51.5	ROUND TAIL	FCS II / FUTURES

GROM II



SHAPED AND DESIGNED BY JAMES CHEAL.

After tweaking and modifying the Grom Plus through 2017, our super grom Kobi Clements has helped evolve the performance in our latest model, the Grom 2. Chilli wanted to make sure kids are getting what they want in a board, which is speed and maximum fun. This board is for intermediate groms too advanced groms.

Let's break it down:

- A deep single concave making the board really fast.
- Squash tail allows performance off the back foot and volume under the front foot to help you carry speed through fat sections suits intermediate groms
- Thruster set up, use your favourite Grom/Small sized Futures or FCS 2 fin templates.
- The rocker is the perfect amount to paddle you into just about any wave. The tail area has enough flip to help you rip.

Welcome to the pinnacle of grom shredding, The Grom 2.

Kobi Clements rides - 5'0 x 16 3/8 x 2 1/16 = 17.5L







3 FIN SETUP

SQUASH TAIL

LOW/MED RAIL

DETAILS

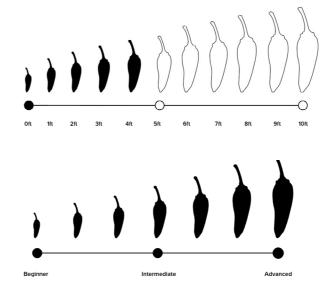
@CHILLI_SURFBOARDS

Ü

CHILLISURFBOARDS

FIN SET-UP TAIL TYPE RAIL TYPE CONCAVE NOSE ROCKER TAIL ROCKER GLASSING TAIL CARBON ARTWORK ABILITY WAVE TYPE WAVE HEIGHT

Three fin Squash Low/Med rail Single concave Continuous entry Moderate exit 4oz + 4oz deck - 4oz bottom w/ innegra Progressive Black N/A Intermediate, advanced Beach break, point break, hollow beach break 2ft - 6ft



SIZE	WIDTH	THICKNESS
4'10	17 3/4	1 7/8
5'0	17 3/4	2
5'1	17 7/8	2
5'2	18	2 1/16
5'3	18 1/16	2 1/16
5'4	18 1/8	2 1/8
5'5	18 3/16	2 1/8
5'6	18 1/4	2 3/16

-CHILLI SB DIMENSIONS

MODEL





VOL	UME	TAIL

16.5	SQUASH
17.8	SQUASH
18.3	SQUASH
19.3	SQUASH
19.7	SQUASH
20.6	SQUASH
21	SQUASH
22	SQUASH

FCS II / FUTURES
FCS II / FUTURES

SUGAR



Need to sweeten your quiver? The Sugar twin fin is Chilli's latest candy, combining a retro look with a modern twist. The Sugar's straight outline loves to draw long, fast lines and is not shy off the lip.

Let's break it down:

- The beak nose allows foam through the top end of the board for paddle power and a really nice foiled out tail in the bottom end for performance.
- Low rail to bite the waves surface.
- A 3.5 inch deep swallow/fish tail, with width for speed in flat sections.
- The fin position is a traditional twin fin set-up designed for large style twin fins or twin keels.







TWIN KEEL

WIDE SWALLOW

W MED/LOW RAIL

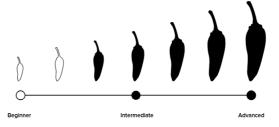


DETAILS

FIN SET-UP TAIL TYPE RAIL TYPE CONCAVE NOSE ROCKER TAIL ROCKER GLASSING TAIL CARBON ARTWORK ABILITY WAVE TYPE WAVE HEIGHT

Twin fin
Wide Fish Swallow
Low/Med rail
Single concave to flat to vee tail
Flat
Flat
Chilli stock (4 oz X 4 oz deck 4 oz bot
Clear 1/4 Patch
Resin tint or foam spray available
Intermediate - Advanced
Beach break, point break
Oft - 4ft





THICKNESS VOLUME SIZE WIDTH 5'0 20 2 1/4 25. 2 5/16 27. 5'2 20 1/4 29.0 5'4 20 1/2 2 3/8 5'6 20 3/4 2 7/16 31. 2 1/2 33.3 5'8 21 21 1/2 2 3/4 38.6 5'10 22 2 7/8 42.4 6'0 6'2 46.4 3 22 1/2

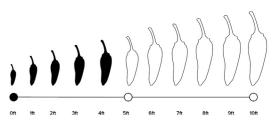
CHILLI SB 18

DIMENSIONS

MODEL



ttom)



TAIL

i.5	WIDE FISH SWALLOW
.5	WIDE FISH SWALLOW
0.0	WIDE FISH SWALLOW
.2	WIDE FISH SWALLOW
8.3	WIDE FISH SWALLOW
8.6	WIDE FISH SWALLOW
2.4	WIDE FISH SWALLOW
i.4	WIDE FISH SWALLOW

FIN OPTIONS

FCS II / FUTURES FCS II / FUTURES

BLACK VULTURE



ΒV

The Black Vulture is our newest model that team rider Lee Wilson put to the test. Lee fell in love with his 5'5 Black Vulture and claims its one of the fastest boards he has ever ridden. Let's break it down:

The Black Vulture has a fuller nose, added foam under the chest and a wider outline. The wide point is a little further forward too, giving it great foam under the chest and front foot when your surfing, also making it a wave catching machine (much similar foam distribution to the Rare Bird). We then gave it a bump swallow tail to pull the tail in and give it drive. Combined with a single concave to vee out through the tail. Resulting in a flying machine that turns on a dime. We recommend riding it 1 inch smaller than the Rare Bird or your desired volume. Our team has surfed it as a twin w/ center stabiliser fin and with a traditional thruster set up and found gold in both.

VIDEO: vimeo.com/209529321





5 X FCS 2

WINGED SWALLOW

MEDIUM RAIL



DETAILS

@CHILLI_SURFBOARDS

J

CHILLISURFBOARDS

FIN SET-UP TAIL TYPE RAIL TYPE CONCAVE NOSE ROCKER TAIL ROCKER GLASSING TAIL CARBON ARTWORK ABILITY WAVE TYPE WAVE HEIGHT

Five fin
Flyer Swallow
Med rail
Single concave (slight vee out tail)
Low entry
Flat exit
Chilli stock + Innegra (4 oz X 4 oz dec
Progressive white
None
Intermediate, advanced, professional
Beach break, point break, hollow beac
2ft - 5ft



SIZE	WIDTH	THICKNESS
5'4"	19 1/8"	2 3/16"
5'5"	19 1/4"	2 1/4"
5'6"	19 3/8"	2 5/16"
5'7"	19 1/2"	2 5/16"
5'8"	19 5/8"	2 3/8"
5'9"	19 3/4"	2 7/16"
5'10"	19 7/8"	2 1/2"
5'11"	20"	2 1/2"
6'0"	20 1/8"	2 9/16"
6'1"	20 1/4"	2 9/16"
6'2"	20 1/2"	2 5/8"
6'3"	20 3/4"	2 5/8"
6'4"	21"	2 5/8"
6'6"	21 1/2"	2 3/4"

DIMENSIONS

MODEL

CHILLI SB

-

ck 4 oz bottom)

ach break



VOLUME TAIL

24.50	FLYER SWALLOW
25.50	FLYER SWALLOW
27.00	FLYER SWALLOW
28.00	FLYER SWALLOW
29.00	FLYER SWALLOW
30.00	FLYER SWALLOW
31.00	FLYER SWALLOW
32.00	FLYER SWALLOW
33.50	FLYER SWALLOW
34.50	FLYER SWALLOW
35.80	FLYER SWALLOW
36.60	FLYER SWALLOW
37.60	FLYER SWALLOW
41.50	FLYER SWALLOW

5 X FCS II / FUTURES
5 X FCS II / FUTURES

PRETTY SWEET



PRETTY SHORT, PRETTY SWEET

Pretty short and pretty sweet. This board is designed to make you get out of the car, throw your boardshorts on and go surf when everyone else is headed home to read the paper.

It's aggressive bottom contours 'vee bottom into a spiralling vee out between the back fins' allow you to get up and planing on the waves surface in small sub par surf conditions. The outline is squashed down so it's wide and has a lot of surface area for paddle power. The rocker is... flat, but has a little kick in the nose area to dig you out of the shorebreak if it pops up on you.

This board is an easy going, fun surfboard to ride when the conditions are not great. Ideal for beginners coming off a soft board, intermediate surfers that want to surf when the waves are poor and advanced surfers that want to zoom along tiny waves and not have to resort to a longboard.





5 X FCS 2

SQUARE TAIL

LOW RAIL



DETAILS

@CHILLI_SURFBOARDS

J

N O O

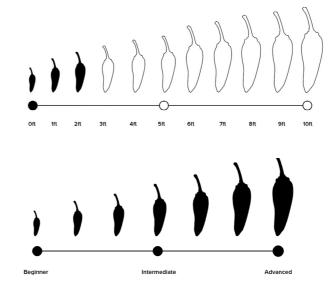
CHILLISURFBOARDS

FIN SET-UP TAIL TYPE RAIL TYPE CONCAVE NOSE ROCKER TAIL ROCKER GLASSING TAIL CARBON ARTWORK ABILITY WAVE TYPE WAVE HEIGHT

DIMENSIONS

MODEL

Five fin Wide Round Sqaure Low boxy rail Vee (chest area) to Spiralling Vee (tail area) Low entry (subtle late flip in the tip) Flat exit Chilli stock (4 oz X 4 oz deck 4 oz bottom) Progressive white None Beginner, intermediate, advanced Beach break, point break Oft - 3ft



1	SIZE	WIDTH	THICKNESS	VOLUME	TAIL
	4'10	20 1/4	2 1/4	25.20	WIDE ROUND SQUARE
	5'0	20 1/2	2 5/16	26.80	WIDE ROUND SQUARE
	5'2	20 3/4	2 5/16	28.10	WIDE ROUND SQUARE
	5'4	21	2 3/8	30.90	WIDE ROUND SQUARE
	5'6	21 1/4	2 7/16	32.30	WIDE ROUND SQUARE
	5'8	21 1/2	2 1/2	34.70	WIDE ROUND SQUARE
	5'10	21 3/4	2 5/8	38.60	WIDE ROUND SQUARE
	6'0	22	2 3/4	41.50	WIDE ROUND SQUARE
	6'2	22 1/2	2 7/8	45.50	WIDE ROUND SQUARE
	6"4	22 7/8	3	49.50	WIDE ROUND SQUARE

-CHILLI SB





- 5 X FCS II / FUTURES

SURFBOARD TYPE: PERFORMANCE



SHAPED AND DESIGNED BY JAMES CHEAL.

This is an exciting release for us. A board that has been slightly modified over the past year through our Project Black program. Tried, tested and loved by our team, we had to put a name on it and release to the public. But there's a solid background to this surfboard...

The original cad file was named 'ai8curve.cet', created in 2003 and has been sitting in the archive of James' Macbook. The model back then (named 'a2 curve') was made for many great surfers, but also ridden (and loved) by none other then Andy Irons through out 03' & 04' (which was Andy's prime). Since then, machines/software/ files quickly became outdated with the growth of new software and CNC machines. New machines and software have allowed James to resurrect some 'old faithful' files, this being one of them. A few tweaks here and there, a modern day outline, concaves etc this is how the 'new' A2 was born.

The breakdown -

• The outline is a full smooth curve from nose to tail, no breaks or hips, allowing high performance smooth arch surfing

• The rocker a progressive nose entry (not too flip) with a medium curve centre (front foot area) for speed and a moderate tail kick for performance in the pocket but speed in slow stuff.

• Medium/low rail, with a bit of foam in the centre line dsitributed out to the rail just so you can paddle and it has carry but bites when you most need it. An everyday performance shortboard, a must have in your quiver for when there's swell, push in the waves or you just feel like 'givin it some'



3 FIN SETUP



SQUASH TAIL

MED/LOW RAIL



DETAILS

FIN SET-UP TAIL TYPE RAIL TYPE CONCAVE NOSE ROCKER TAIL ROCKER GLASSING TAIL CARBON ARTWORK ABILITY WAVE TYPE WAVE HEIGHT

Three fin Squash Tail Low/Med rail Single concave Progressive entry Moderate exit 4oz + 4oz deck - 4oz bottom w/ innegra Progressive white + 50cm twin carbon N/A Intermediate - Advanced Reef break, point break, hollow beach break 3ft - 6ft

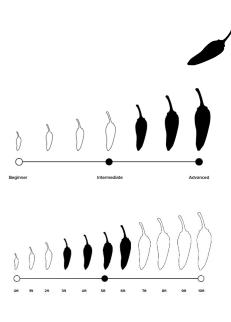
CHILLISURFBOARDS

DIMENSIONS MODEL

SIZE	WIDTH	THICKNESS
5'7	18 7/16	2 1/8
5'8	18 3/8	2 1/8
5'8	18 1/2	2 3/16
5'9	18 1/2	2 1/4
5'9	18 5/8	2 1/4
5'10	18 5/8	2 1/4
5'10	18 3/4	2 5/16
5'11	18 7/8	2 5/16
5'11	19	2 3/8
6'0	19	2 7/16
6'0	19 1/8	2 1/2
6'1	19 1/8	2 1/2
6'1	19 1/4	2 1/2
6'2	19 1/4	2 9/16
6'2	19 3/8	2 9/16
6'3	19 3/8	2 5/8
6'3	19 1/2	2 5/8
6'4	19 5/8	2 5/8
6'4	19 3/4	2 3/4
6'6	19 3/4	2 3/4
6'6	19 7/8	2 7/8

В S CHILLI

-





VOLUME

TAIL

22.5	SQUASH TAIL
22.9	SQUASH TAIL
23.7	SQUASH TAIL
24.8	SQUASH TAIL
25.0	SQUASH TAIL
25.4	SQUASH TAIL
26.0	SQUASH TAIL
26.7	SQUASH TAIL
27.5	SQUASH TAIL
28.5	SQUASH TAIL
29.5	SQUASH TAIL
29.7	SQUASH TAIL
30.2	SQUASH TAIL
31.0	SQUASH TAIL
31.7	SQUASH TAIL
32.7	SQUASH TAIL
33.0	SQUASH TAIL
33.7	SQUASH TAIL
35.3	SQUASH TAIL
36.4	SQUASH TAIL
38.2	SQUASH TAIL

FIN OPTIONS

FCS II / FUTURES FCS II / FUTURES

FADED



MORE STRENGTH, MORE TRUST, MORE FUN

A new model we have created from the Fader. Designed to be ridden 1 inch shorted then your Fader. This is a board you can trust, if you had an around the world trip booked and only room for 1 surfboard, this your board. Let's break down the key strength elements - a strong board plays a huge part in having trust in your board when the waves are good. This board is glassed with 6 oz x 4 oz deck / 4 oz + Innegra + twin carbon strip bottom. The Twin carbon is designed to reinforce the body of the board down the centre and the Innegra is woven into the bottom roll of 4 oz fibreglass and assists with flex so your board still performs at a high level. It's designed to be strong and perform. We did R&D through Project Black over the past 12 months this board with riders Jay Davies and Luke Egan both big builds and heavy footed surfers. The design - we've taken the Fader (a popular Chilli model for good to excellent wave types) and added more foam in the centre of the board, allowing more paddle power. The rocker is a very smooth entry in the nose with a flow all the way out through the tail, it's rides silky smooth out on the face and tight in the pocket. A med/low rail to bite into the water but not too low, it's very forgiving. Bottom contour is a shallow single concave right through the board, enough for speed but shallow enough to keep flow in all conditions. Having the continuous outline into a neat round tail it's a pleasure to ride.







5 X FCS 2

ROUND TAIL

MED/LOW RAIL

@CHILLI_SURFBOARDS J

CHILLISURFBOARDS

EADET

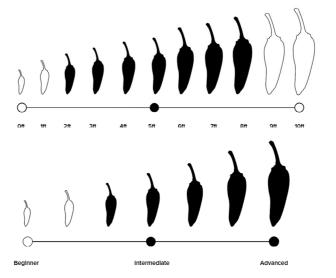
-В S CHILLI

DETAILS

FIN SET-UP TAIL TYPE RAIL TYPE CONCAVE NOSE ROCKER TAIL ROCKER GLASSING EXTRA CARBON TAIL CARBON ARTWORK ABILITY WAVE TYPE WAVE HEIGHT

DIMENSIONS

DEL 0 Σ Five fin Round Med rail Single concave Continuous Normal Chilli Heavy (6 oz X 4 oz deck + 4 oz bottom + Innegra) Twin carbon strip on bottom Progressive White None Intermediate, advanced, professional Beach break, point break, hollow beach break 3ft - 6ft



SIZE	WIDTH	THICKNESS
5'8	18 5/8	2 1/4
5'9	18 3/4	2 5/16
5'10	18 7/8	2 3/8
5'11	19	2 3/8
6'0	19 1/8	2 7/16
6'0 *	19 3/8 *	2 7/16 *
6'1	19 1/4	2 7/16
6'2	19 1/2	2 1/2
6'2 *	19 3/4 *	2 1/2 *
6'3	19 3/4	2 9/16
6'4	20	2 5/8
6'4 *	20 1/4 *	2 5/8 *
6'6	20 1/4	2 5/8
6'6 *	20 1/2 *	2 3/4 *
6'8	20 1/2	2 3/4
6'8 *	20 3/4 *	2 3/4 *
6'10	20 3/4	2 3/4
7'0	21	2 7/8



VOLUME	TAIL	FIN OPTIONS
24.40	ROUND	FCS II / FUTURES
25.60	ROUND	FCS II / FUTURES
26.70	ROUND	FCS II / FUTURES
27.50	ROUND	FCS II / FUTURES
28.70	ROUND	FCS II / FUTURES
29.50	ROUND	FCS II / FUTURES
29.50	ROUND	FCS II / FUTURES
31.00	ROUND	FCS II / FUTURES
32.00	ROUND	FCS II / FUTURES
32.50	ROUND	FCS II / FUTURES
34.00	ROUND	FCS II / FUTURES
34.80	ROUND	FCS II / FUTURES
35.50	ROUND	FCS II / FUTURES
37.80	ROUND	FCS II / FUTURES
38.50	ROUND	FCS II / FUTURES
39.50	ROUND	FCS II / FUTURES
40.00	ROUND	FCS II / FUTURES
43.00	ROUND	FCS II / FUTURES

CHURRO



WE NEEDED A BOARD TO FIT IN OUR RANGE THAT CATERS SMALL WAVES, IS FORGIVING, HAS A BIG GENEROUS SWEET SPOT AND PERFORMS.

We had the perfect board right under our nose for over the past year. It is designed mainly from Mitch Coleborn is WQS small wave contest board (as we all know the quality of waves on the World Qualifying Series are poor). Itos like a squashed down Spawn (the outline that is) and combined with a much flatter faster rocker.

Letus break it down - The Churro has a semi wide outline with a rounded square tail (we offer a swallow too) but not too wide that it can t be surfed with performance, just enough to be paddle friendly in the small stuff and carry momentum through the fat sections. The rocker is gentle through the nose all the way to the tail, enough curve in the board to fit the curl of a small wave and still generate speed when doing so. Single concave under the front foot all the way back through to behind the rear fin it s FAST. All paired with a neat 5 fin set up.

If you've ridden the Rare Bird, the dimensions on the Churro are almost identical so go off that or drop 3 inches from your short board

ROUND TAIL



5 X FCS 2



MEDIUM RAIL



DETAILS

@CHILLI_SURFBOARDS

J

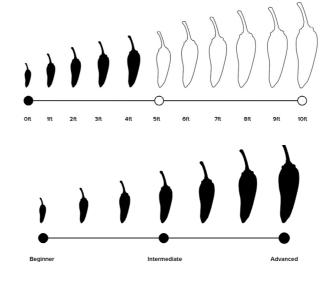
CHILLISURFBOARDS

FIN SET-UP TAIL TYPE RAIL TYPE CONCAVE NOSE ROCKER TAIL ROCKER GLASSING TAIL CARBON ARTWORK ABILITY WAVE TYPE WAVE HEIGHT

DIMENSIONS

MODEL

Five fin Round Med rail Single concave Continuous Fast exit Chilli stock (4 oz X 4 oz deck + 4 oz bottom) Progressive White None Beginner to Advanced Beach break, point break 0ft - 4ft



SIZE	WIDTH	THICKNESS
5'5	19 1/8	2 3/16
5'6	19 1/4	2 3/16
5'7	19 3/8	2 1/4
5'8	19 1/2	2 5/16
5'9	19 5/8	2 3/8
5'10	19 3/4	2 7/16
5'11	19 7/8	2 7/16
6'0	20	2 1/2
6'1	20 1/4	2 1/2
6'2	20 1/2	2 5/8
6'3	20 3/4	2 3/4
6'4	21	2 3/4
6'6	21 1/2	2 3/4
6'8	21 1/4	2 7/8
6'8	21 3/8	2 7/8
6'10	21 1/2	2 7/8
-		

-В С CHILLI





VOLUME	TAIL	FIN OPTIONS
24.30	ROUND	FCS II / FUTURES
25.50	ROUND	FCS II / FUTURES
26.50	ROUND	FCS II / FUTURES
27.60	ROUND	FCS II / FUTURES
28.80	ROUND	FCS II / FUTURES
30.10	ROUND	FCS II / FUTURES
30.70	ROUND	FCS II / FUTURES
32.00	ROUND	FCS II / FUTURES
32.90	ROUND	FCS II / FUTURES
35.20	ROUND	FCS II / FUTURES
37.60	ROUND	FCS II / FUTURES
38.50	ROUND	FCS II / FUTURES
40.00	ROUND	FCS II / FUTURES
42.30	ROUND	FCS II / FUTURES
42.40	ROUND	FCS II / FUTURES
43.60	ROUND	FCS II / FUTURES